VISION MINI SMART CA

Compact Shape/Size ACTUAL SIZE SHOWN Height: 1" (25.4 mm) Width: 1.80" (45.7 mm) Length: 2.10" (53.3 mm) AutoVISION™ Technology Autofocus, Integrated Lighting

Vision MINI: At a Glance

- · Ultra-compact shape and size
- Complete with processor, lens, illumination and AutoVISION software for easy integration into embedded applications
- Simultaneously inspect multiple part features
- · Mono and color sensor options



AutoVISION Software (WVGA/SXGA only): Provides a simple setup and run time interface for solving basic to mid-range vision applications.



Visionscape Software (QXGA standard; WVGA/SXGA optional): Enables scripting and other advanced programming capabilities.



AutoVISION Button: Performs automatic focus, photometry, and training.



Visible Indicators: Shows inspection status and IO state at a glance.

For more information on this product, visit www.microscan.com.

Vision MINI: Capabilities

















- · Optical Character Recognition (OCR)
- · Dynamic part location
- Assembly verification
- · Dimensional measurements

Plus Visionscape Option:

- · Image transformation and scaling
- · Precision calibration
- · Custom vision tools (scripting)

CAMERA World's Smallest Vision System

The Vision MINI smart camera is designed specifically for reliable vision performance in embedded identification and inspection applications. As the world's smallest fully integrated vision system, the Vision MINI's ultra-compact size and wide angle optics provide the best performance available for machine vision tasks at close range.

With the Vision MINI, OEM design engineers can quickly implement robust inspection, color matching, symbol decoding, OCR and more in a single compact vision solution.

Compact & Lightweight

The Vision MINI is the world's smallest fully integrated smart camera. Its compact size allows flexible positioning in tight spaces. The lightweight and durable magnesium alloy case weighs less than 2 oz.

Autofocus

The AutoVISION button provides one button set up of targeting and autofocus, and sets internal parameters to optimize image capture.

Reliability & Longevity

The Vision MINI delivers both high performance and reliability, along with the assurance of long term availability and support. This is essential for OEMs, who require uninterrupted availability throughout the lifecycle of their products, and enables them to focus on new development instead of obsolescence issues.

Powerful Capabilities

Features a robust tool set to address a wide range of automation challenges using vision technology.

AutoVISION software provides an intuitive interface, step-bystep guides, and a library of presets that allow easy set up and deployment.

Scalable System

AutoVISION software allows easy expansion to more complex vision applications through migration to full Visionscape® software.

Application Examples

Clinical instruments

- Tube and cap absence and presence
- Color detection and matching

Electronics assembly

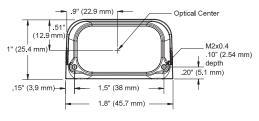
Fiducial location

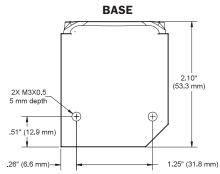
Pharmaceutical packaging Medical devices



Vision MINI Smart Camera Specifications and Options

FRONT





Note: Nominal dimensions shown. Typical tolerances apply.

MECHANICAL

Height: 1" (25.4 mm) Width: 1.80" (45.7 mm) **Depth:** 2.10" (53.3 mm) **Weight**: 2 oz. (57 g)

ENVIRONMENTAL

Enclosure: IP54 (category 2)

Humidity: up to 90% (non-condensing) Operating Temperature: 0° to 40° C

(32° to 104° F)

Storage Temperature: -50° to 75° C

(-58° to 167° F)

General Immunity for Light Industry: EN 55024 ITE Immunity Standard **Radiated and Conducted Emissions of ITE**

Equipment: EN 55022 ITE Disturbances

LIGHT SOURCE Type: High output LEDs



SYMBOLOGY TYPES

2D Symbologies: Data Matrix (ECC 0-200), QR Code, Micro QR Code, Aztec Code Stacked Symbologies: PDF417, Micro PDF417,

GS1 Databar (Composite & Stacked)

Linear Barcodes: Code 39, Code 128, BC 412, 12 of 5, UPC/EAN, Codabar, Code 93,

Pharmacode, PLANET, PostNet, Japanese Post, Australian Post, Royal Mail, Intelligent Mail, KIX

INDICATORS

LEDS: Trigger, Pass, Fail, Mode, Power, Link/Act

Green Flash: Pass Blue V: Target locator

SENSOR OPTIONS

Progressive scan, square pixel.

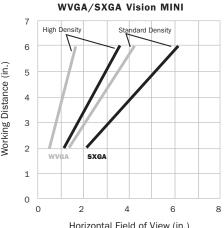
Shutter: Software adjustable 10 µs to 16.7 ms Shutter Type: Global (WVGA), Rolling (SXGA, QXGA)

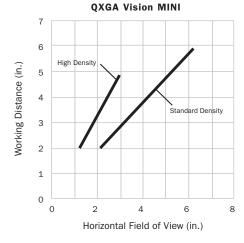
Sensor: 1/2 inch

WVGA: CMOS 752 x 480 pixels, up to 60 fps **SXGA: CMOS** 1280 x 1024 pixels, up to 15 fps QXGA (Color): CMOS 2048 x 1536 pixels,

up to 5 fps

FIELD OF VIEW AND WORKING DISTANCE





PIN ASSIGNMENTS

High Density 15 Pin D-sub Socket

Pin No.	Host RS-232	In/ Out
1	Power +5 VDC	In
2	TxD	Out
3	RxD	In
4	Power/Signal Ground	
5	NC	
6	NC	Out
7	Output 1 TTL ^a	Out
8	Default configuration ^b	In
9	Trigger	In
10	NC	In
11	Output 3 TTL ^a	Out
12	Learn (NPN)	In
13	Chassis ground ^c	
14	Output 2 TTL ^a	Out
15	NC	

- a. Can sink 10 mA and source 10 mA.
- The default is activated by connecting pin 8 to ground pin 4. c. Chassis ground: Used to connect chassis body to earth ground only.

Not to be used as power or signal return.

SOFTWARE OPTIONS

WVGA, SXGA: AutoVISION included, Visionscape upgrade available

QXGA (Color): Visionscape included

IMAGING PARAMETERS

Focal Range: 2 to 6" (50.8 to 152.4 mm) (autofocus)

IMAGING RATES

WVGA: up to 60 full frame images/second SXGA: up to 15 full frame images/second QXGA: up to 5 full frame images/second

Type: 3 ft. cable terminated with High Density 15-pin D-Sub socket connector and USB Type B

ELECTRICAL POWER

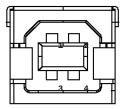
WVGA: 400 mA @ 5 VDC (typ.), 4.0 watts max **SXGA:** 465 mA @ 5 VDC (typ.), 4.5 watts max **OXGA:** 400 mA @ 5 VDC (typ.), 4.2 watts max

Optional Int.: 10-28 V Accy

COMMUNICATION PROTOCOLS

Standard Interface: RS-232 and/or USB 1.1 (Ethernet emulation mode driver supported)

USB Type B Socket



No.	Function	
1	Vbus (5V)	
2	D-	
3	D+	
4	Ground	

DISCRETE I/O

Trigger Input: 5 to 28 VDC rated (.16 mA) Learn: 5 to 28 VDC rated (.16 mA)

Outputs (1, 2, 3): 5V TTL compatible, can sink

10 mA and source 10 mA

Optional I/O: Optoisolated (with IC-332

accessory)

SAFETY CERTIFICATIONS DESIGNED FOR

FCC, UL/cUL, CE, CB

ROHS/WEEE COMPLIANT

ISO CERTIFICATION

Certified ISO 9001:2008 Quality Management System

@2012 Microscan Systems, Inc. SP071E 01/12

Performance data is determined using high quality Grade A symbols per ISO/IEC 15415 and ISO/IEC 15416 in a 25° C environment. For application-specific results, testing should be performed with symbols used in the actual application. Microscan Applications Engineering is available to assist with evaluations. Results may vary depending on symbol quality. Warranty-One year limited warranty on parts and labor. Free extended three year warranty available with online product registration

Microscan Systems Inc.

Tel 425 226 5700 / 800 251 7711 Fax 425 226 8250

Microscan Europe

Tel 31 172 423360 / Fax 31 172 423366

Microscan Asia Pacific

Tel 65 6846 1214 / Fax 65 6846 4641

www.microscan.com

Product Information: info@microscan.com Technical Support: helpdesk@microscan.com